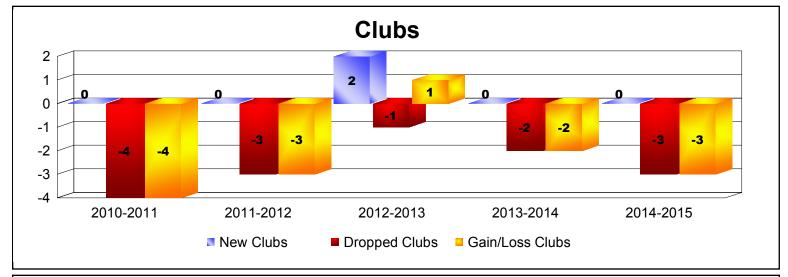
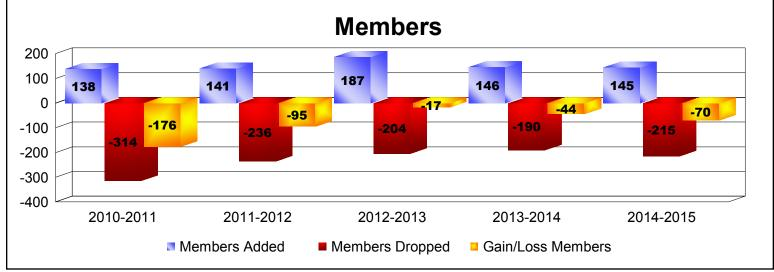
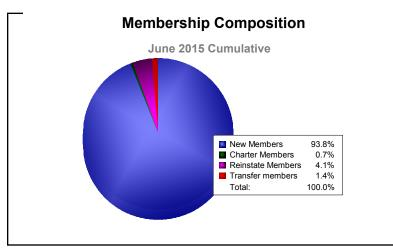
District 30 S

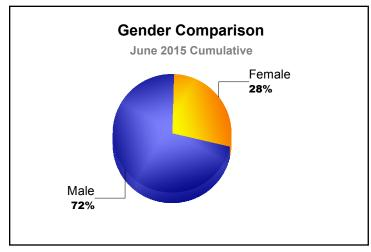
As of June 2015 Cumulative

Year	New Clubs	Dropped Clubs	Gain/ Loss Clubs	New Members	Charter Members	Reinstate Members	Transfer Members	Total Member Added	Total Members Dropped	Gain/ Loss Members
2010-2011	0	-4	-4	107	13	13	5	138	-314	-176
2011-2012	0	-3	-3	93	0	9	39	141	-236	-95
2012-2013	2	-1	1	122	56	7	2	187	-204	-17
2013-2014	0	-2	-2	113	15	12	6	146	-190	-44
2014-2015	0	-3	-3	136	1	6	2	145	-215	-70
Average	0	-3	-2	114	17	9	11	151	-232	-80









MBR0065 Page 1 of 1 7/23/2015 9:10:48AM